

WebStupet Management, LLC

Email: Support@WebStupet.com

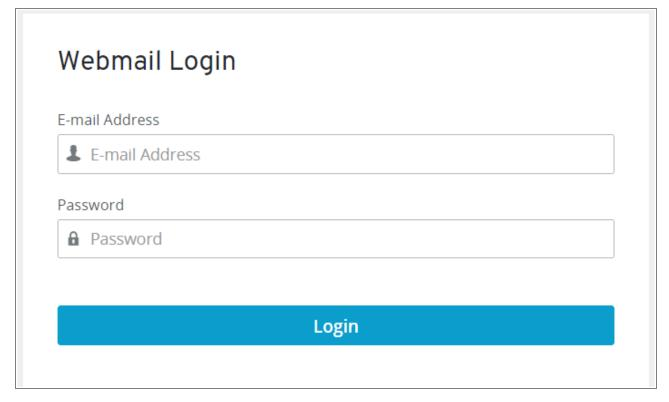
Phone: 316-247-2287 www.WebStupet.Com

Webmail

This article describes how WebStupet Clients access their email over the Internet. After reading this article you will know where to access your email and how to change your password. If you primarily use an email client to access your email you must still use webmail to change your password.

Accessing Webmail

- 1. Use your web browser to navigate to https://mail.ionos.com/
- 2. Input the email address and password and click login. If you have forgotten your password please follow our password recovery procedures at https://help.webstupet.com/assets/files/Recover%20Password.pdf



3. Sometimes you may see promotional items from 1and1. If you select these services, you will incur additional charges. If you do want the additional services, we'd rather you contact support@webstupet.com for a quote.

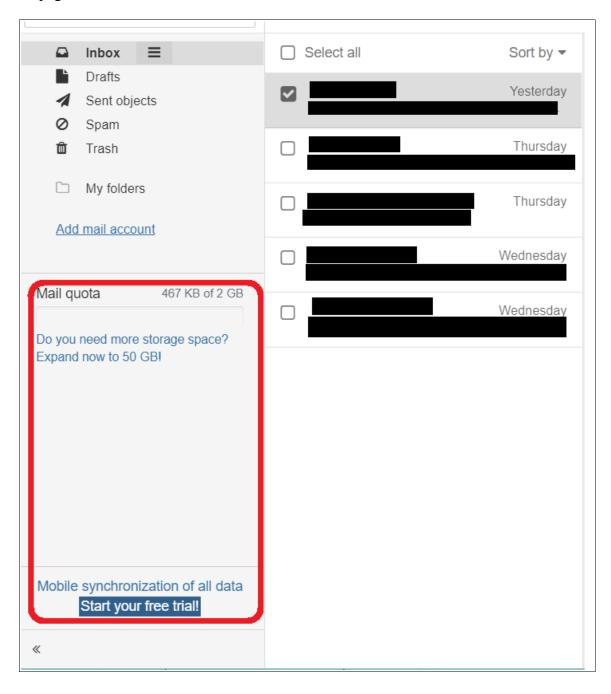


WebMail page 2 of 4

WebStupet Management, LLC

Email: Support@WebStupet.com

Phone: 316-247-2287 www.WebStupet.Com





WebMail page 3 of 4

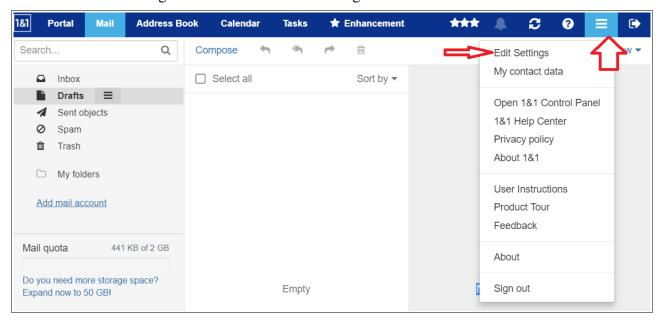
WebStupet Management, LLC

Email: Support@WebStupet.com

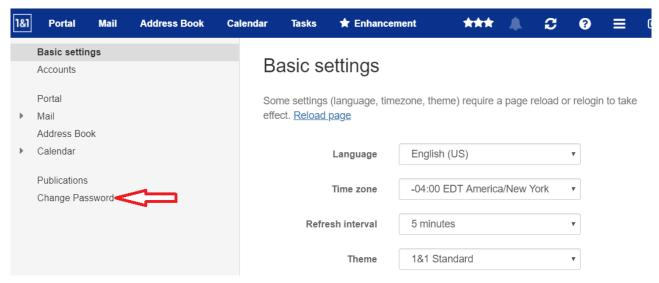
Phone: 316-247-2287 www.WebStupet.Com

Change Your Password

- 1. Log onto your account using webmail.
- 2. Click the hamburger menu and select edit settings.



3. On the settings screen select change password.





WebStupet Management, LLC

Email: Support@WebStupet.com

Phone: 316-247-2287 www.WebStupet.Com

WebMail page 4 of 4

4. On the change password screen input your current password, password, and repeat password. Then click the "Change Password" button.

